

More Before the Routine is Started

- Develop a data collection form
- Teach staff how to collect data
- Share visual support routine with parents who bring students to the room. This would include student/family specific scenarios
 - Families who bring their child to school
 - Getting out of the car to office; school staff takes student to
 - Getting out of the car then to classroom

00000

• Students who ride the bus to school; school staff takes student

State Support



- Help students choose a sensory item (if needed) from sensory basket items
- Utilize the visual support and appropriate prompt hierarchy to quide students through entry routine
- Provide prompting based on the prompt hierarchy (as needed) to assist with check-in
- Use visual support to guide students to assigned location in the classroom
- Collect data on how long students took to complete both coming into the classroom and check-in procedure

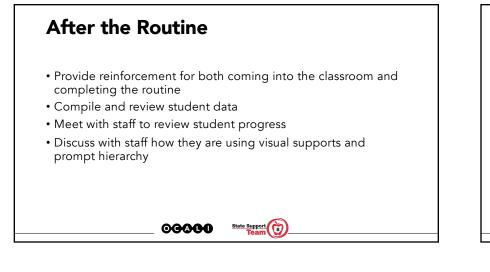


More During the Routine

- If staff is supporting the students, observe how the staff uses supports with students for both entry in the classroom and completing classroom routine
- Staff collects data to identify each step students complete with appropriate prompt hierarchy
- Take data on students use of entry materials
- Observe staff using visual supports and appropriate prompt hierarchy



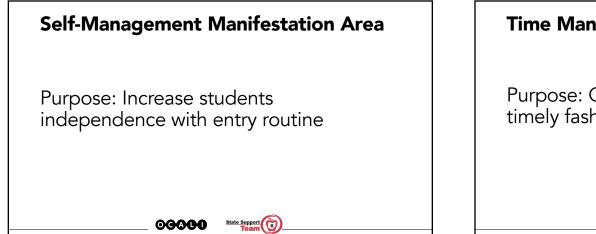
(8)

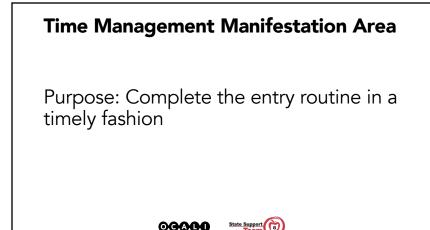


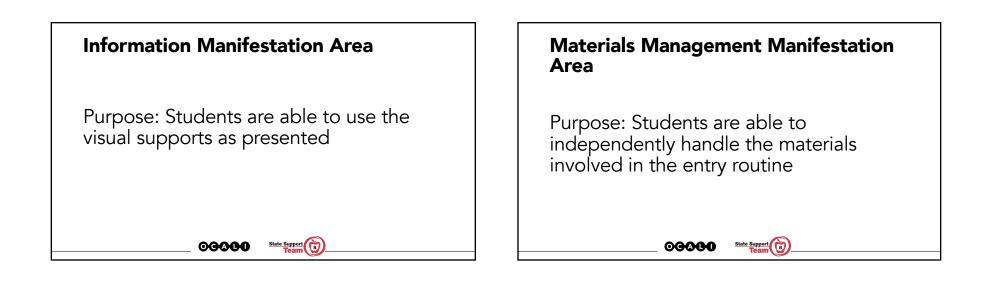
Family/Caregiver Guide to Support Routine at Home

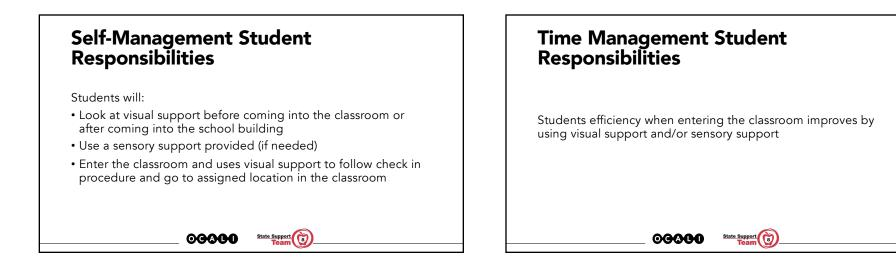
- Provide a monthly calendar that identifies school and non-school days
- Try to follow a morning wake up and get ready for school routine
- Provide a visual support that shows the going to school routine
- If riding bus, try to review the visual support showing entry to the classroom routine before child gets on the bus
- If being brought to school by family member, remember to review the visual support showing entry to the classroom routine before entering the school











Information Management Student Responsibilities

00000

Students are observed completing the entry routine using visual support and/or sensory item

State Support

Materials Management Student Responsibilities

Students learn to follow and use visual supports and/or sensory item to:

- Walk in the classroom
- Take off and hang up coat (depending on weather)

00000

- Hang up backpack
- Remove items from backpack and put in specific location

State Support

- Learn check-in procedure using name stamp
- Follow schedule to go to first activity

